
# Hightop Floor Lamp

DESIGNED IN 2020

ASSEMBLY NOTES | REV 01





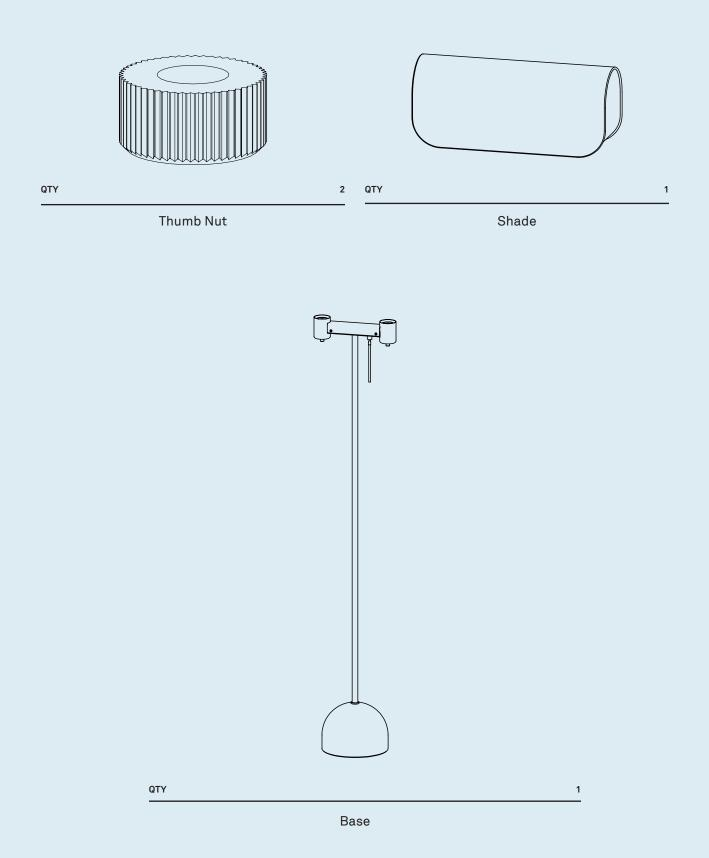
NEED A HAND?

Contact us at **service@bludot.com** or **844.425.8368** for assistance.

### @BLUDOT

We design all our pieces in our Minneapolis studio. Follow along on Instagram for some sneak peeks into the process.

## Parts & Hardware

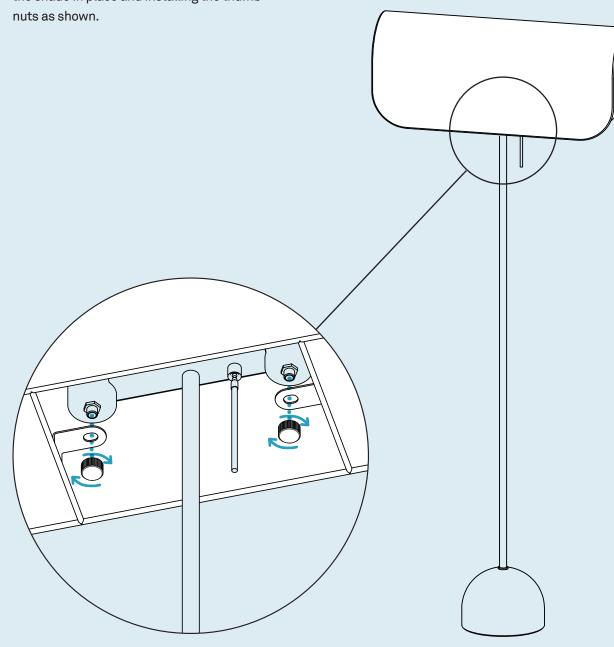


1 | 844.425.8368



ATTACH SHADE.

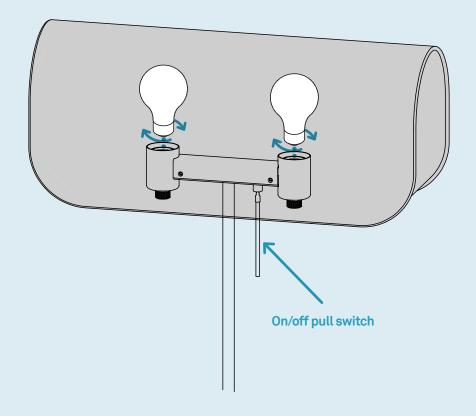
Attach the shade to the base by positioning the shade in place and installing the thumb nuts as shown.





INSTALL BULBS.

Carefully install provided bulbs by threading them into the sockets as shown.



### Additional Information

USE

This unit is meant for indoor use in dry locations only. This lamp uses a E26 bulbs with a maximum wattage of 60W or an equivalent CFL or LED bulb.

#### CLEAN

Unplug lamp prior to cleaning. Clean fabric shade and marble base with a dry, soft cloth. Clean metal surfaces with a slightly damp soft cloth and wipe completely dry with a soft cloth.

