
Hands Down Sofa Collection

DESIGNED IN 2018

ASSEMBLY NOTES | REV 00





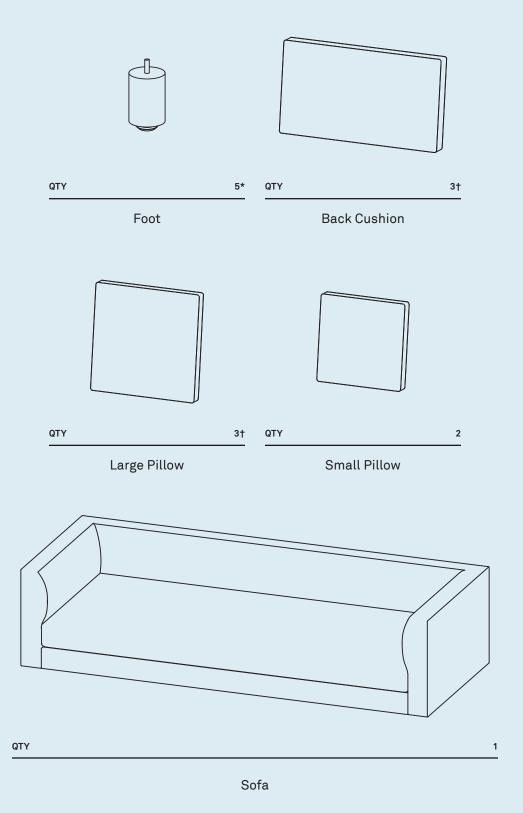
PUT YOUR BACK INTO IT.

Some say you should stand to work. Hands Down says you should sit to live. Sharp as a three-piece suit. As comfortable as elastic waistband pants.

NEED A HAND?

Contact us at **service@bludot.com** or **844.425.8368** for assistance.

Parts & Hardware



* 82" Sofa Ships with x4 feet.

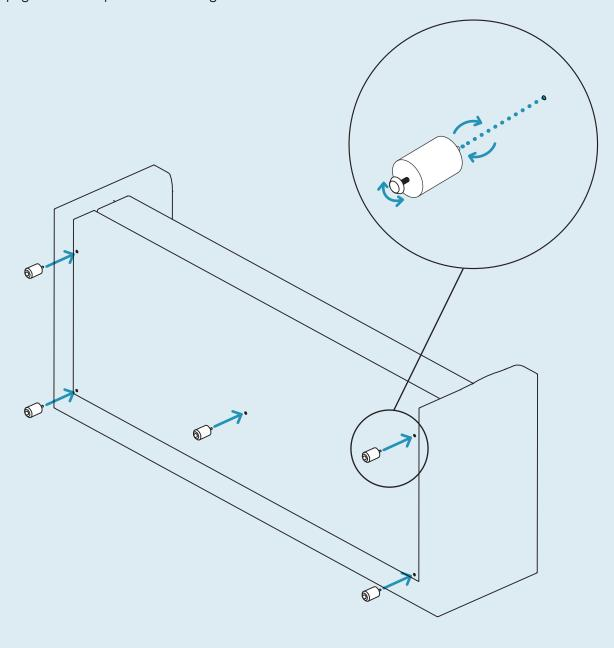
† 82" Sofa Ships with x2 cushions / pillows.

Step 01

ATTACH FEET.

Attach adjustable feet as shown.

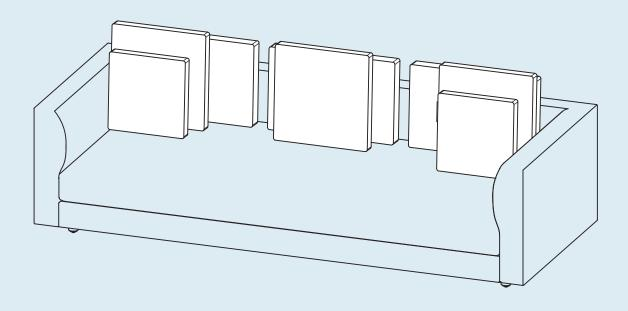
Note: After the feet have been attached, have a second person help lift and bring the sofa upright in order to prevent foot damage.



Step 02

PLACE CUSHIONS.

Place cushions as desired.



Additional Information

CLEAN

Vacuum your upholstery regularly. For leather furniture dust regularly with a dry cloth.

SPILLS

Act quickly with spills. Absorb the spill with a clean white cloth or paper towel. Never rub the surface. Do not use water or other liquids to clean, as they may cause stains. Consult a commercial cleaning specialist for removal of stubborn stains.

AVOID

Keep furniture out of direct sunlight and away from heat sources; excessive exposure to sunlight may cause color fading. Avoid placing heavy or sharp objects on the furniture surface for long periods of time; this can cause permanent surface indentations. For snags in the fabric, tuck loose threads into fabric or carefully push to reverse side. Never pull out or cut off loose threads.

