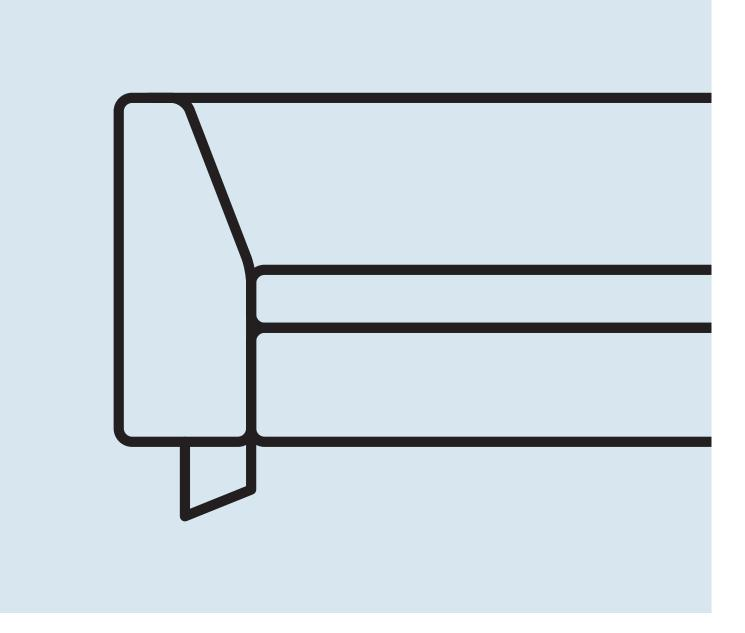


DESIGNED IN 2006

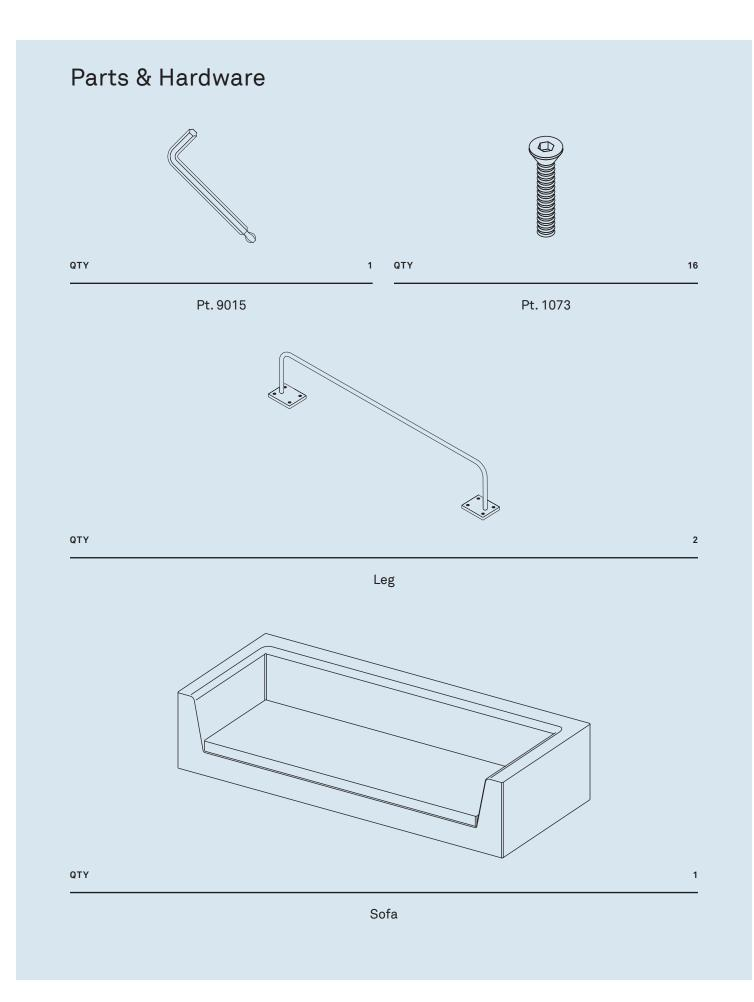
ASSEMBLY NOTES | REV 00





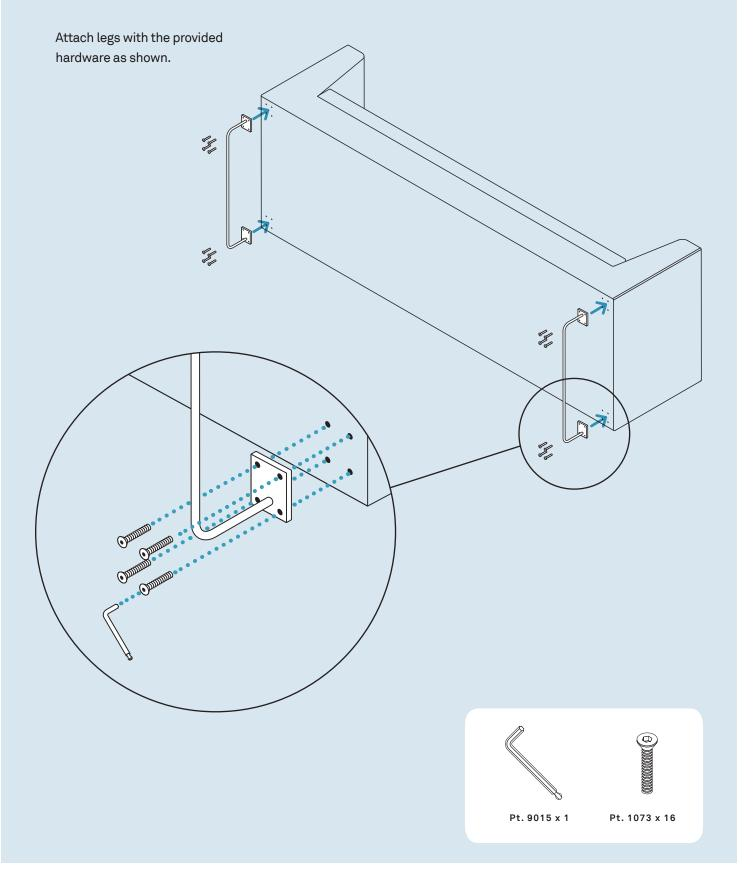
KEEPING IT MEAN, LEAN AND CLEAN. This well-tailored studio sofa is armed for work or play. NEED A HAND?

Contact us at **service@bludot.com** or **844.425.8368** for assistance.



Step 01

ATTACH THE LEGS.



Additional Information

CLEAN

Vacuum your upholstery regularly.

SPILLS

Act quickly with spills. Absorb the spill with a clean white cloth or paper towel. Never rub the surface. Do not use water or other liquids to clean, as they may stain the fabric. Consult a commercial cleaning specialist for removal of stubborn stains.

AVOID

Keep upholstery & felt furniture out of direct sunlight and away from heat sources; excessive exposure to sunlight may fade the color of the upholstery. Avoid placing heavy or sharp objects on the furniture surface for long periods of time; this can cause permanent indentations in the fabric. For snags in the fabric, tuck loose threads into fabric or carefully push to reverse side. Never pull out or cut off loose threads.