## Additional Information

CLEAN

Vacuum your upholstery regularly. For leather furniture dust regularly with a dry cloth.

SPILLS

Act quickly with spills. Absorb the spill with a clean white cloth or paper towel. Never rub the surface. Do not use water or other liquids to clean, as they may cause stains. Consult a commercial cleaning specialist for removal of stubborn stains.

AVOID

Keep furniture out of direct sunlight and away from heat sources; excessive exposure to sunlight may cause color fading. Avoid placing heavy or sharp objects on the furniture surface for long periods of time; this can cause permanent surface indentations. For snags in the fabric, tuck loose threads into fabric or carefully push to reverse side. Never pull out or cut off loose threads.




## Between Us Counter Stool

DESIGNED IN 2017

ASSEMBLY NOTES | REV 00



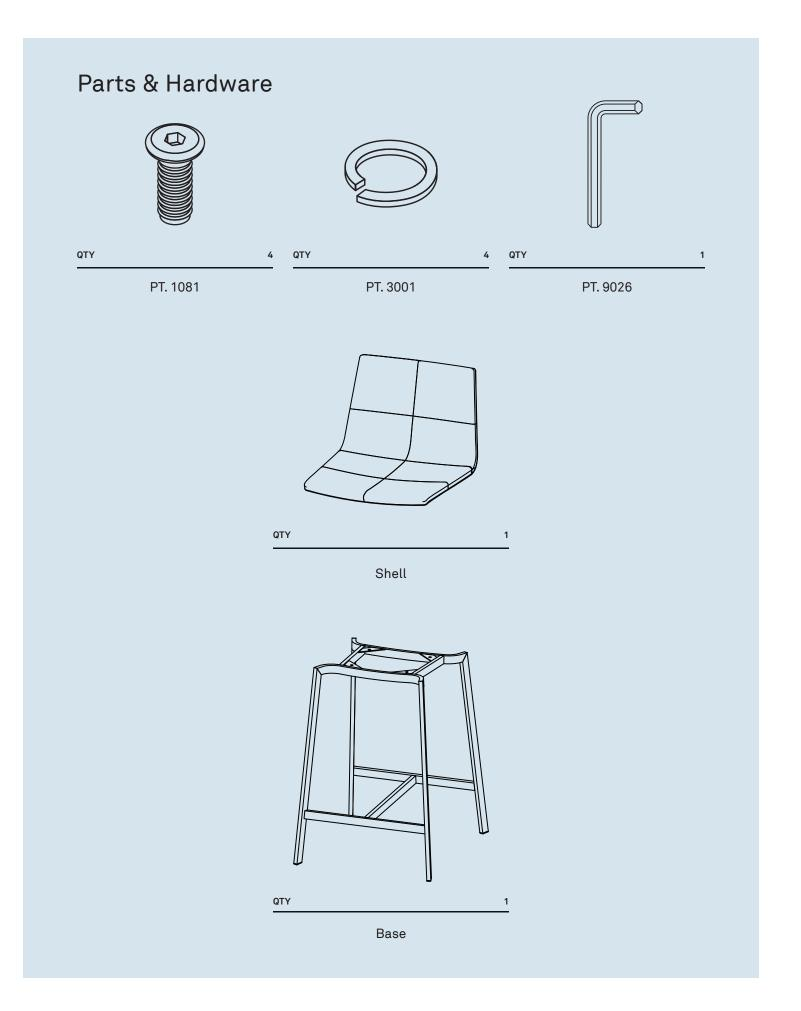


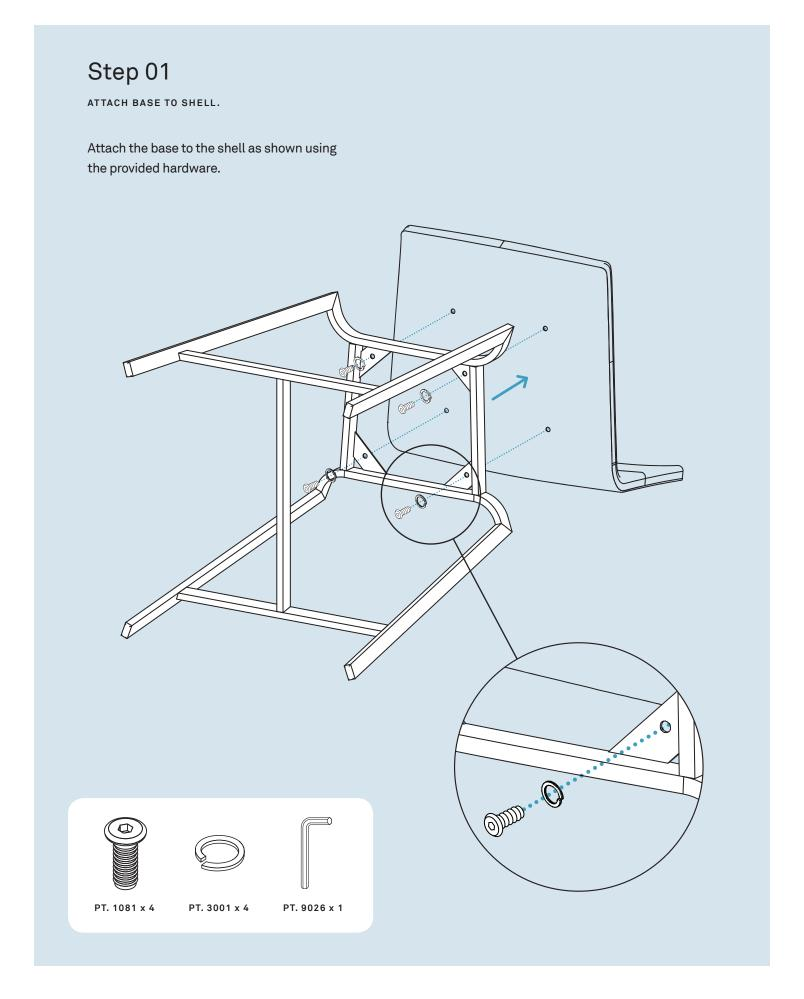
FRIEND WITH BENEFITS.

Rectangular steel legs bring a bit of edge and grid stitched upholstered seat and back lend texture and softness to this seating situation.

NEED A HAND?

Contact us at **service@bludot.com** or **844.425.8368** for assistance.





1 | 844.425.8368 BETWEEN US COUNTER STOOL ASSEMBLY NOTES SERVICE@BLUDOT.COM | 2