Additional Information

CLEAN

Vacuum your upholstery regularly. For leather furniture dust regularly with a dry cloth.

SPILLS

Act quickly with spills. Absorb the spill with a clean white cloth or paper towel. Never rub the surface. Do not use water or other liquids to clean, as they may cause stains. Consult a commercial cleaning specialist for removal of stubborn stains.

AVOID

Keep furniture out of direct sunlight and away from heat sources; excessive exposure to sunlight may cause color fading. Avoid placing heavy or sharp objects on the furniture surface for long periods of time; this can cause permanent surface indentations. For snags in the fabric, tuck loose threads into fabric or carefully push to reverse side. Never pull out or cut off loose threads.




Between Us Barstool

DESIGNED IN 2017

ASSEMBLY NOTES | REV 00



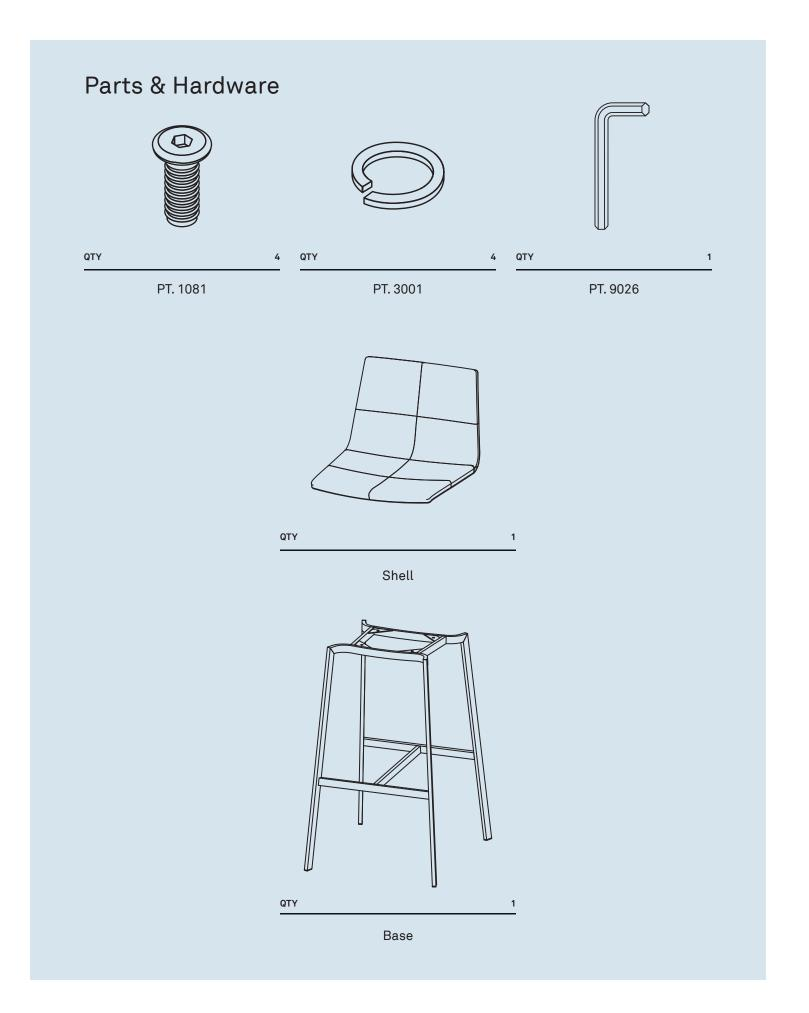


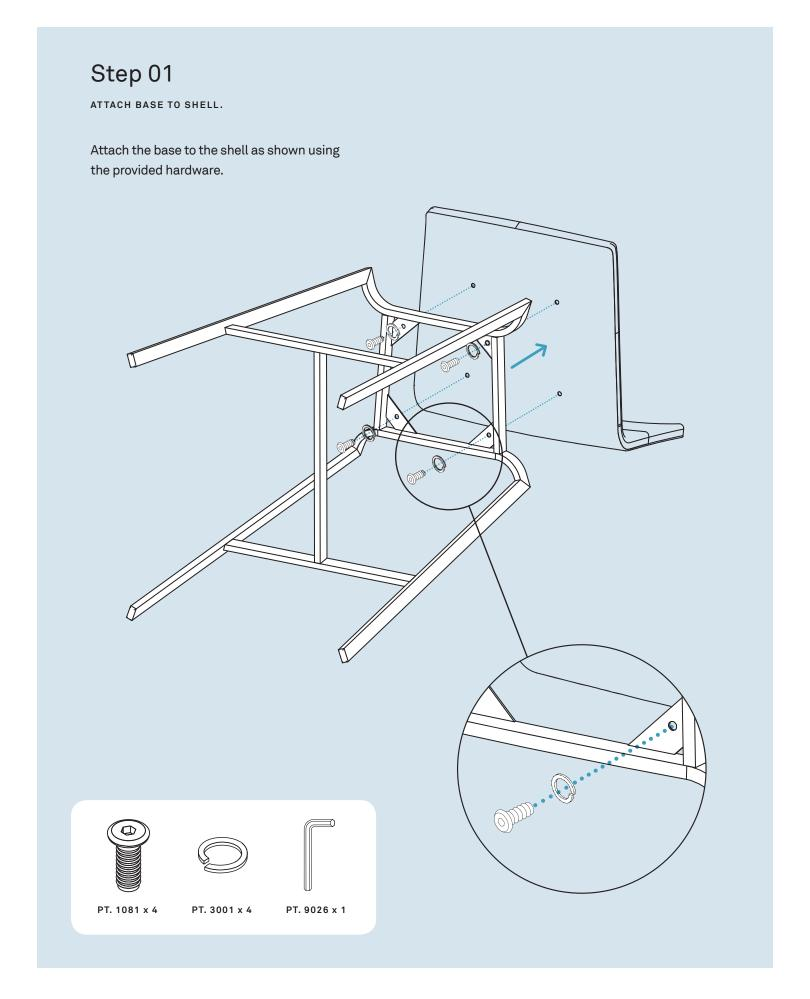
FRIEND WITH BENEFITS.

Rectangular steel legs bring a bit of edge and grid stitched upholstered seat and back lend texture and softness to this seating situation.

NEED A HAND?

Contact us at **service@bludot.com** or **844.425.8368** for assistance.





1 | 844.425.8368 BETWEEN US BARSTOOL ASSEMBLY NOTES SERVICE@BLUDOT.COM | 2